
Civics 101

The County Budget September 25, 2024

Robert Manchia, **County Chief Financial** Officer



COUNTY OF SAN MATEO



2-Year Budget and Performance Cycle



Implemented in 2013



Allow time to focus on performance improvements



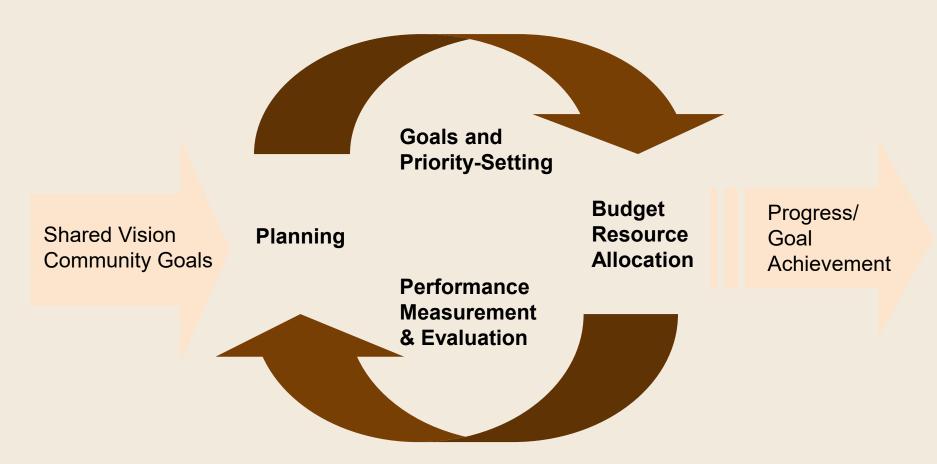
Facilitate longer-term financial planning



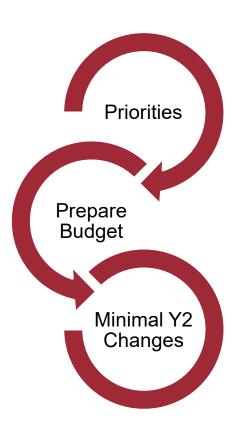
Year 1 Budget, Year 2 Performance

Overview of the Two-Year Cycle

From Vision to Results




Highlights of Budget Cycle



- Review goals and set priorities
- Mid-Year financial update
 - 5 Year projections
 - Major trends
 - Budget Issues
- Get Board direction
- Prepare budget
 - Line-item budgets for 2 years
- Minimal changes in Year 2

Key Stakeholders

- County Residents
- Board of Supervisors
- County Executive's Office
- Department Heads
- Program Managers
- County Staff
- State and Federal Government



Budget Components



COUNTY OF SAN MATEO



Combination of revenues to fund expenditures

Where the money comes from






FY 2024-25 Total Sources





Expenditure appropriations, intrafund transfers and reserves

Where the money is spent





Admin/Fiscal
34%

Health
25%

Comm
Services
23%

Criminal
Justice
Services
7%



Net County Cost (NCC)

NCC = Total Requirements - Total Sources

Non-Departmental or general purpose revenue (property taxes, sales tax, vehicle license fees)



NCC Targets

- Most Non-General Fund departments have no Net County Cost, meaning they don't depend on General Fund to operate
- Targets are based on a number of factors, including growth in revenue and costs, Countywide priorities, and other needs







FY 2024-25 NCC



Health includes the Medical Center

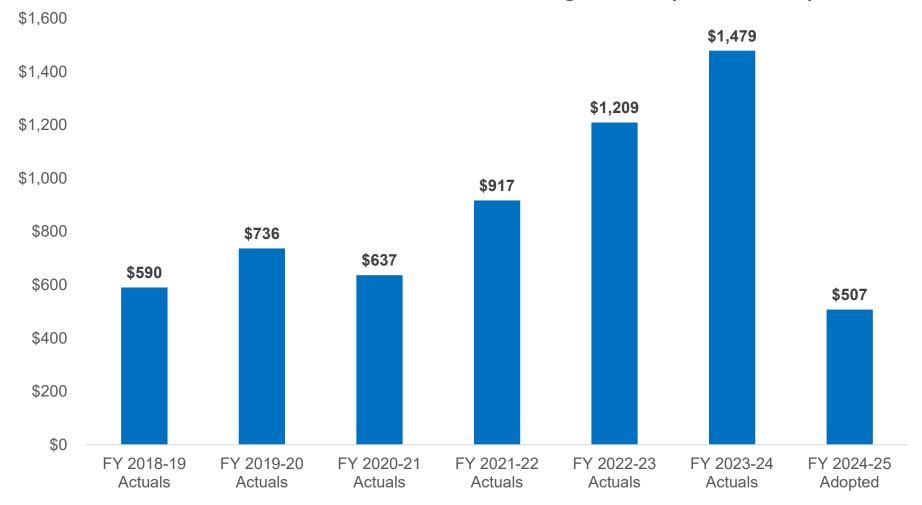




Reserves Policy

- Established 1999 (BOS updated 9/24)
- Department minimum = 4%
- Overall reserves = 15% + \$4 million for Capital & IT
- 50/50 fund balance split
- One-time use of funds or pay-down of liabilities

General Fund Reserves and Contingencies (in Millions)





https://www.smcgov.org/ceo



COUNTY OF SAN MATEO





Highlights of Performance Cycle

- Prioritize resources for next two-year cycle
- Continuous evaluation and improvement
- Compare to benchmarks/best practices
- Dashboards to monitor and communicate performance

SMC Performance



Shared Vision 2020




Measure K



Department Performance

Equity-Focus

To achieve equity, create must the conditions that allow all to reach their full potential.



Shared Vision 2025

Our Shared Vision for 2025 is for a healthy and safe, prosperous, livable, environmentally conscious and collaborative community.



Community Impact Goals



Prosperous

Improve
Affordability
Close
Achievement Gap



Healthy and Safe

Reduce Crime Increase Life Expectancy



Livable

Transit Accessibility

Community

Engagement



Environmentally Conscious

Greenhouse Gases
Natural Resources



Collaborative

Effective and Collaborative Government



Priorities

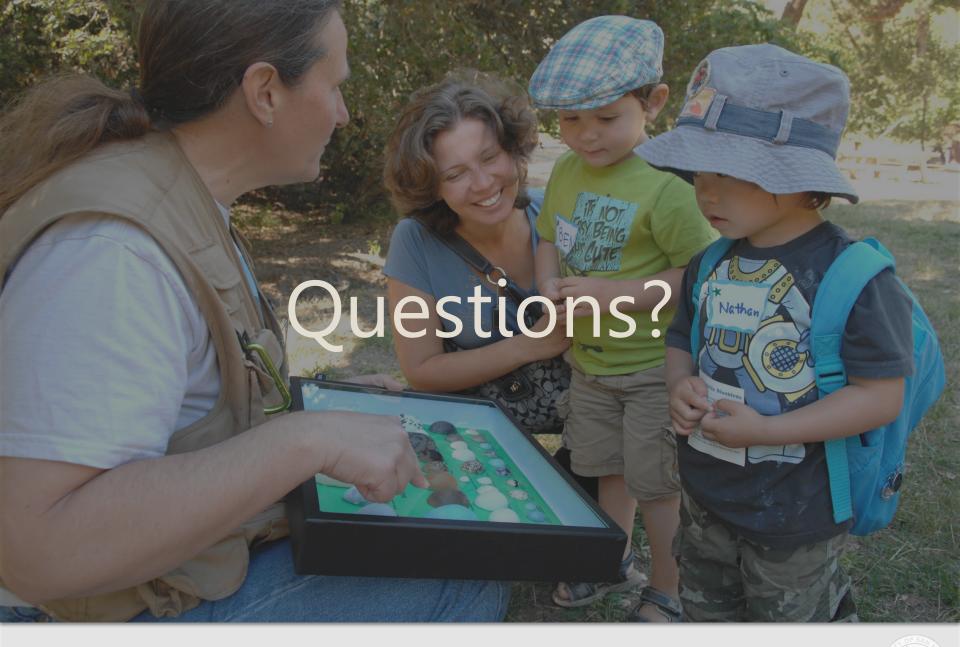
Homelessness/Affordable Housing



Children and Familes

Emergency Preparedness

Data-Driven Program Analysis



COUNTY OF SAN MATEO

